# Project Based Learning on the iPad for Iron County

Clint Stephens Southwest Educational Development Center <u>clint@sedck12.org</u> or <u>@sedcclint</u> on Twitter <u>http://sedcclint.com/</u> on the **iPad** or **Iron** tags Permalink: <u>http://goo.gl/qJHj3W</u>

## The Plan...

- Presenting from your iPad: How to control and project your classroom computer, and how to project your iPad screen to your classroom computer & projector
- Screencasting creating learning objects with some cool interactive white board type apps
- Creating rich media projects like narrated slide shows, picture- and full blown eBooks, and full movies.
- Classroom quizzing and formative assessment with free web-based tools
- Finding good places for educational iPad apps

# Presenting from the iPad

- How do I see and control my classroom computer that's already connected to a projector on my iPad?
  - Splashtop Personal (needs <u>desktop 'streamer'</u> program)
    - App is \$5, desktop streamer is free
  - <u>Doceri</u> (requires <u>desktop server program</u>)
    - App is free, desktop server is \$30

# Presenting from the iPad

- How do I see my iPad screen on my classroom projector? You have 4 options...
  - Connect it directly with the <u>VGA Adapter</u> or a <u>Lightning to VGA adapter</u> for newer iPads
  - Doceri! It's a switch hitter
  - Attach an <u>Apple TV</u> to the projector and mirror
  - Mirror through a projector-connected Mac using the <u>Reflector</u> or <u>AirServer</u> apps (both are Mac & PC).

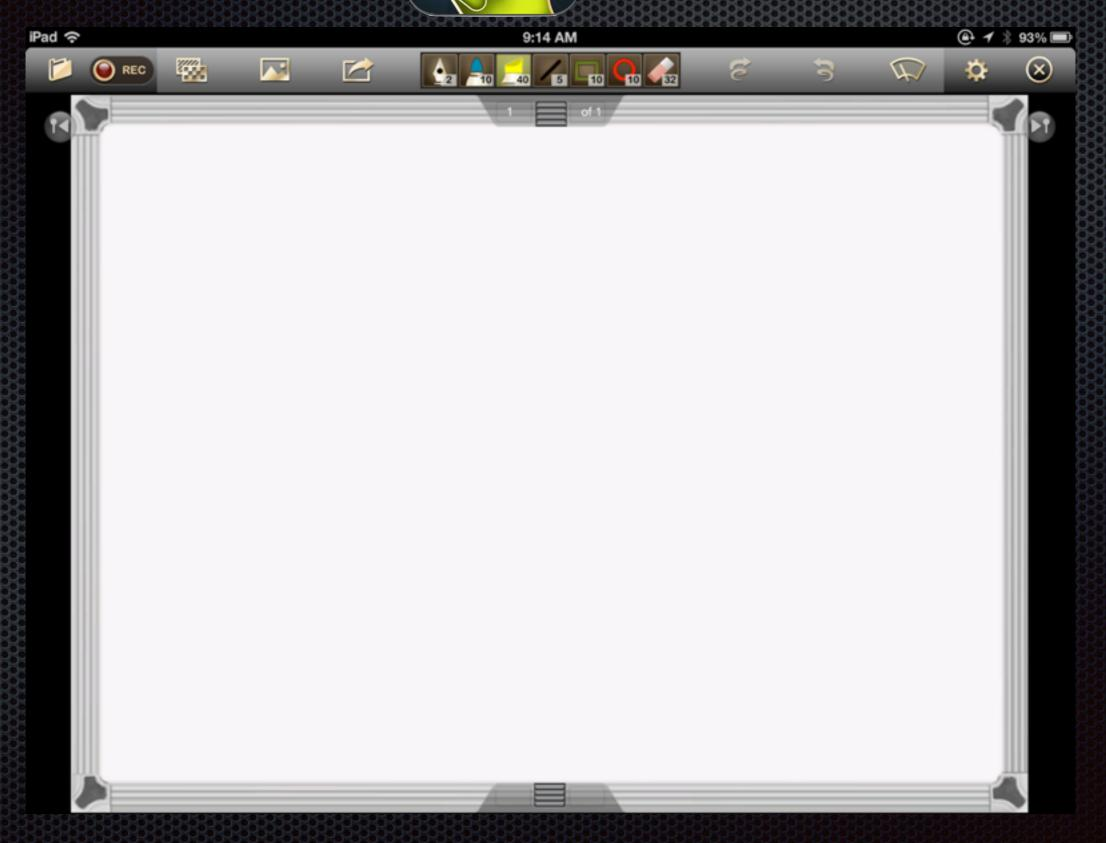
# Screencasting???

- Screencasting is the process of recording your actions, thoughts, examples and speech as you explain a process, and then sharing that recording.
- Have you ever wanted to have a remote control for a teacher or speaker so that you could pause, rewind, or play them back in slow motion?
  - Your students do...
- In addition to 'archiving' your instruction, you and your students can use this process for some great projects

# Screencasting Apps



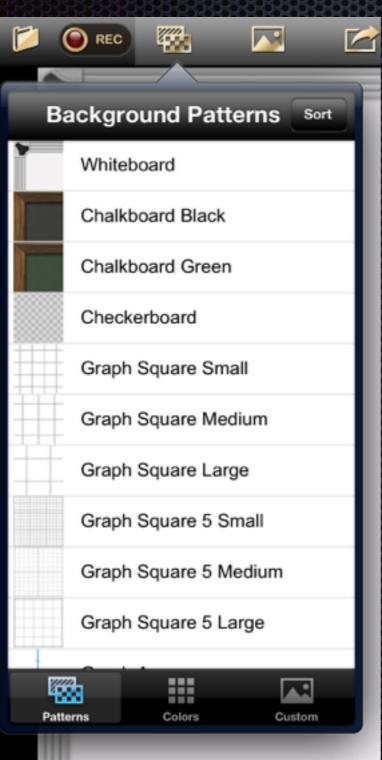
# Doceri



doceri

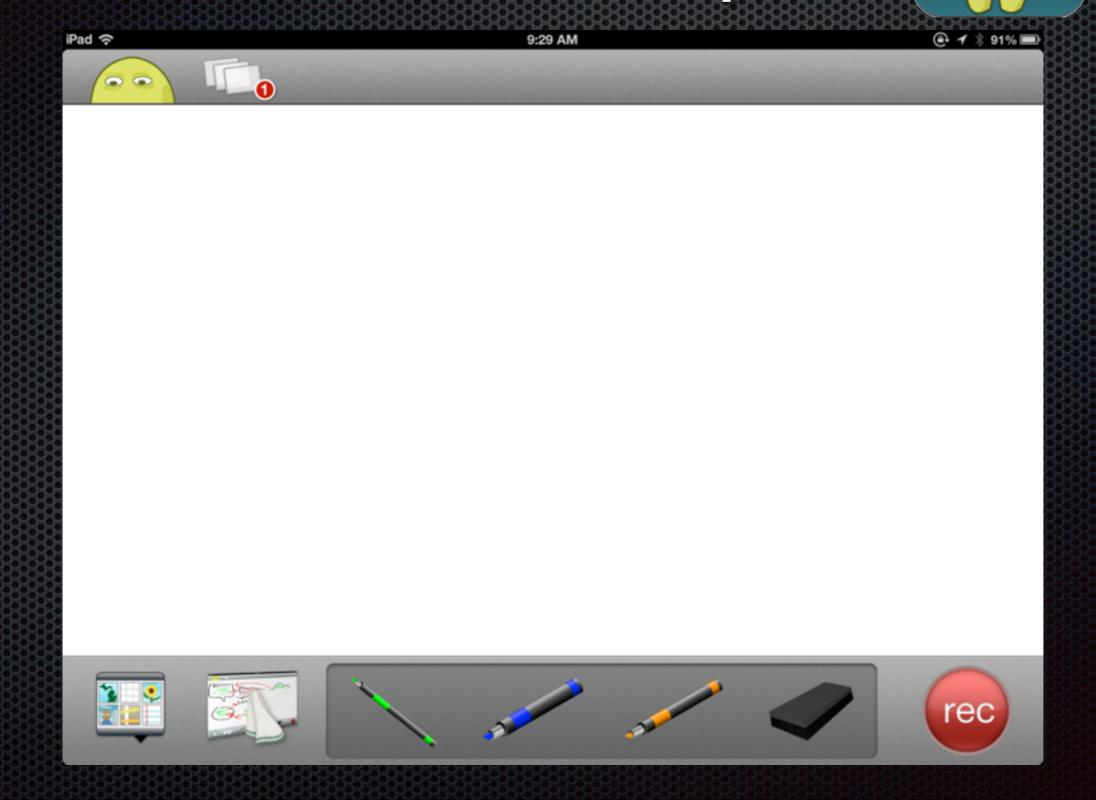
# Doceri



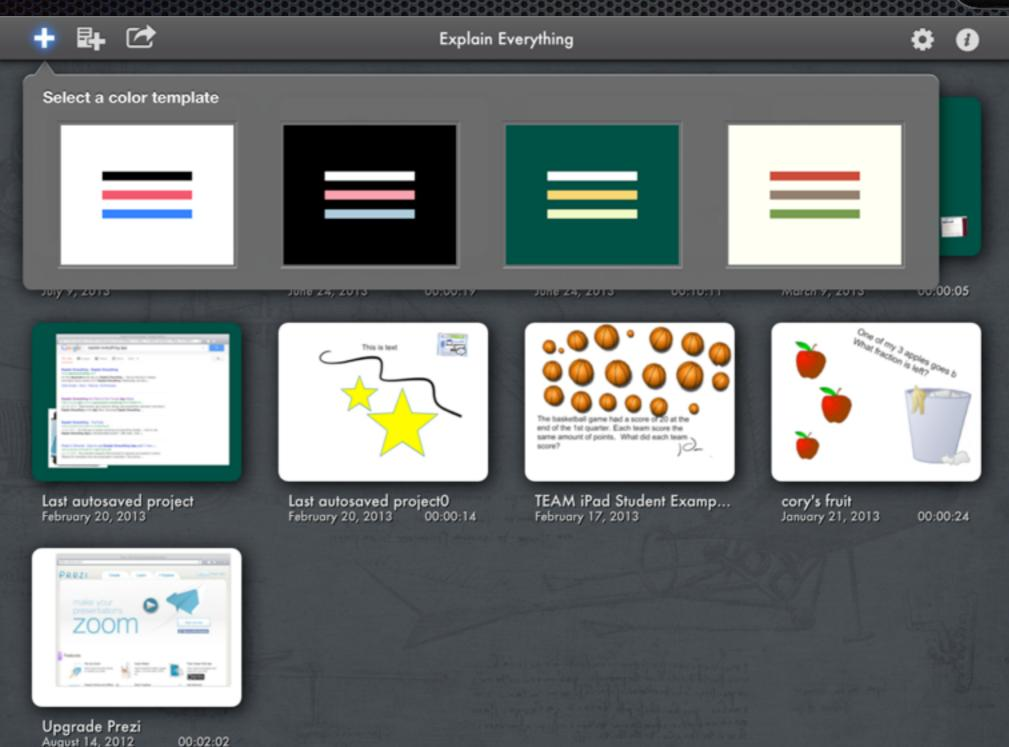


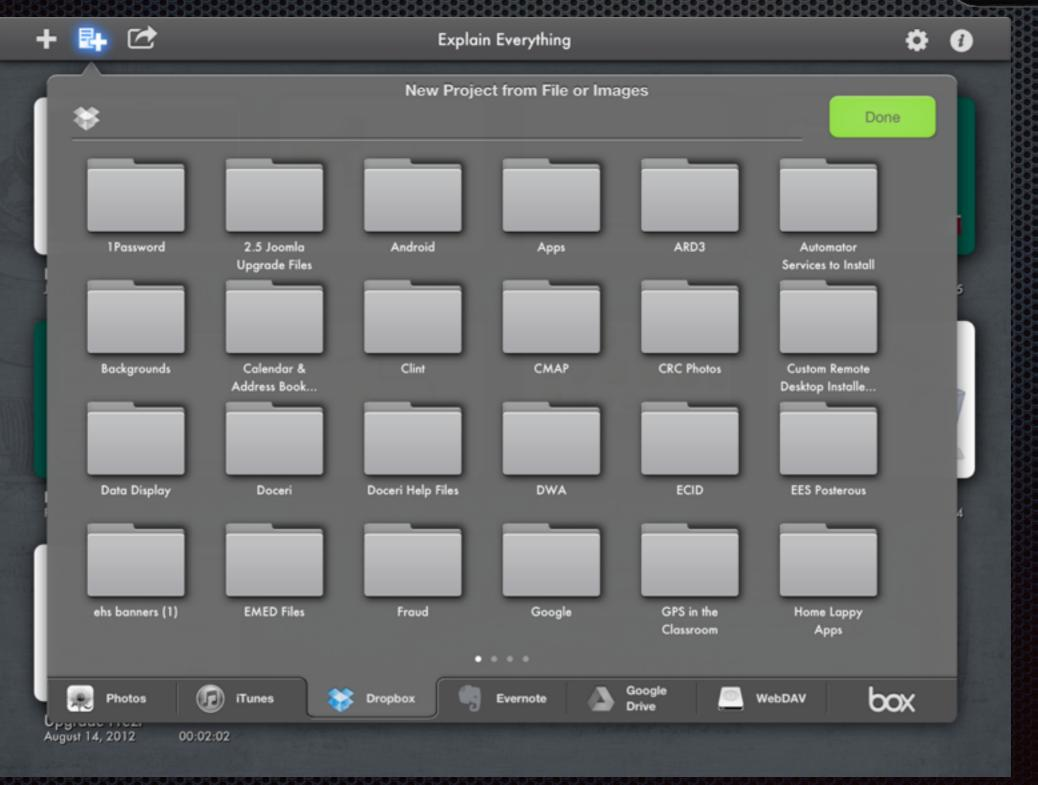
	Export	
0	Current Image	>
	Email PDF	>
20	Open PDF in	>

# ScreenChomp

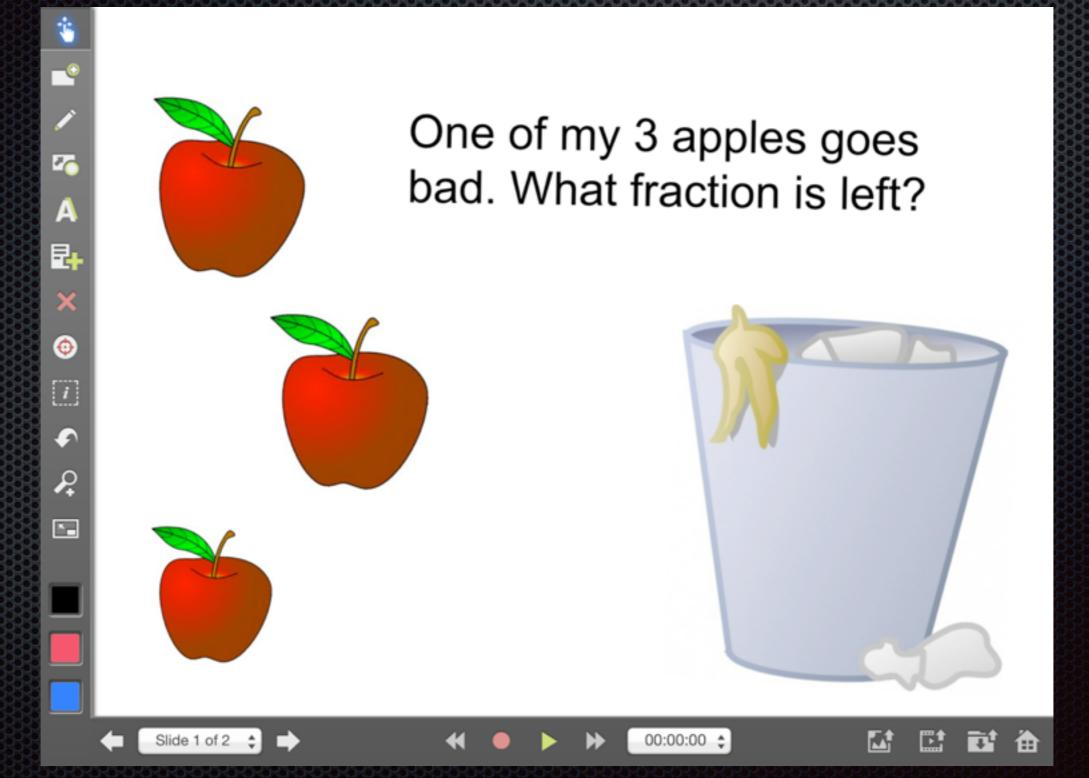


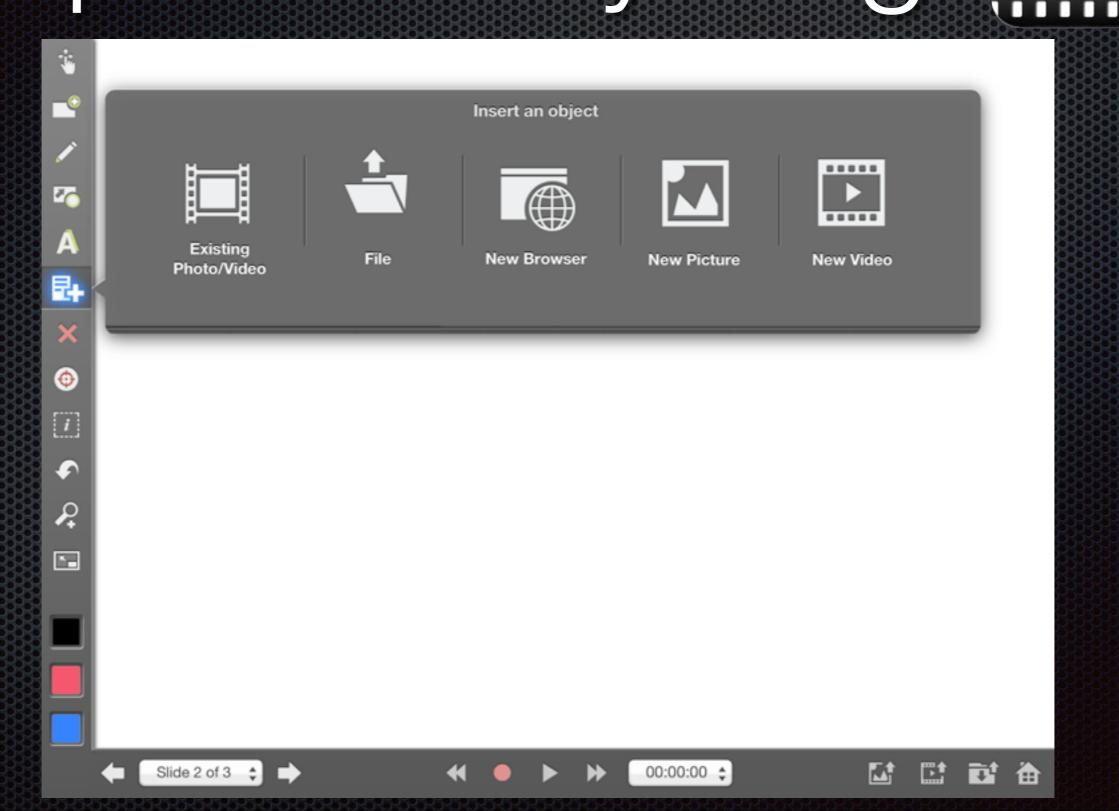
. .












## Media Rich Creation Apps



- All of these project creation apps are great, but how can I assess how my students are understanding the concepts in the same technology-infused way?
- The combination of an Interactive White Board and the integrated Student Response Systems ('clickers') costs about \$3,000 per classroom!
- Let me show you 3 FREE web-based alternatives...



- InfuseLearning See how it works on YouTube
- Offers some powerful features: Multiple language support, response options including text, sort, MC, open ended, numeric, Likert and even drawings!
- Newly added ability to push a web link to student device
- Ask questions on the fly, or set up a series of quiz questions.
- Sign up and use for FREE! Once you have an account teachers login here, and students access here.



Please head to:

#### http://student.infuselearning.com

- Enter My Room ID: 37844
- Enter your name, and Submit



- Example:
- Pre-Built Quiz
  - Can be either student or teacher paced
  - Results are collected and tabulated with an Excel or Google Spreadsheet
  - Results can also be emailed back to teacher



- Example:
- Quick Multiple Choice
  - Instructor asks question verbally or on slide
    - UTIPS Quizzes!
  - Students respond on device/laptop
  - Responses go to InfuseLearning



How comfortable are you with using the iPad in your classroom?

- 1. Very Comfortable
- 2.Somewhat Comfortable
- 3.I'm comfortable with the basics, but I would like to know more
- 4.1 can check email, but that's about it
- 5. How do you turn this thing on?




Open Response:

What would you like to be able to do with your iPad that you don't know how to do now?




- Poll Everywhere <u>http://www.polleverywhere.com/</u>
- Ever wanted to do American Idol-style polling or voting via text messages in your classroom? Poll Everywhere is a beautiful way to to do it.
- Good News vs. Bad News?
  - Bad: Question types are limited to MC and Open Ended text, voting is anonymous without a paid acct.
  - Good: Students can vote via Text/SMS, Web page or even Twitter!



- Mentimeter www.mentimeter.com
- I came across Mentimeter a long time ago. I liked it, but I thought it was inferior to other similar systems, posted that on my blog, and never really gave it another thought...
- Recently, the *founder* of Mentimeter emailed me personally, informing me that the platform has come a long way since last May. Crazy, huh?
- But let me tell you, it really has!



- Mentimeter www.mentimeter.com
- Pros:
  - Mentimeter allows for unlimited questions AND respondents with the Free plan!
  - Simple account creation for teachers, easy online voting for students, show/hide results while voting
  - Voting and response updating (seems) super fast
  - Easily share voting link and results to FB or Twitter
  - One-click QR code to get people to your voting page!



- Mentimeter www.mentimeter.com
- Cons:
  - Only MC and Open Ended question types for free
  - Multiple votes/device not allowed
  - Export/saving results is a paid feature
  - No SMS/Text voting
  - Need to enter new codes for each non-series questions
  - No more than 2 questions in a quiz/series for free

mentimeter

- Let's try!
- For the first question, go to voters and enter 30 66 00, head to the voting page, or try the QR code:



# Finding Educational Apps?

- Provo School District has taken the time to align MANY apps to the Utah elementary & secondary cores, which you can <u>access here</u>:
- Elementary Literacy & Numeracy apps aligned by standard
- Secondary Literacy, Numeracy, eBook and other educational apps are included

# Finding Educational Apps?

- App Store 'App of the Week' Look for it in the 'Featured' section of the iPad App Store
- Apps4Edu UEN Resource to find apps by Utah core, subject, grade level, device, price...
- 60 Apps in 60 Minutes My presentation for URSA 2013
- Kearns HS iPod Touch Project Wiki
- iEducation Apps Review

# What questions do you still have?

# Thank you for your time and participation